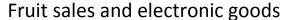


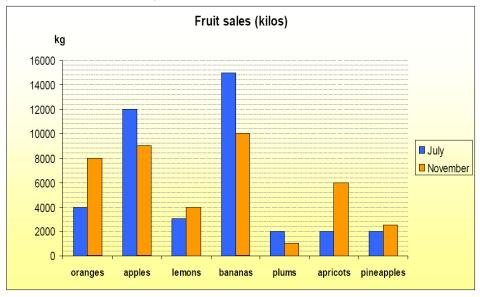
Graphs and charts





Fruit sales

The chart below compares monthly sales for two months from a fruit wholesaler. Check the title, the key and the axes so that you understand the chart.

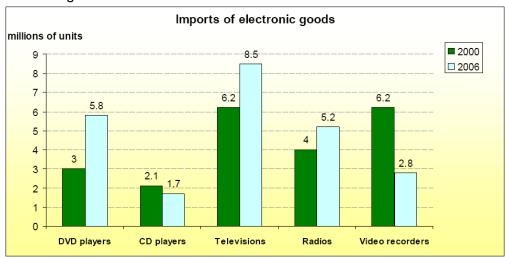


Write sentences about the changes in fruit sales from July to November. Use the words from the box.

a quarter a third doubled fell by halved rose by tripled

Imports of electronic goods

Write sentences about the chart below, which shows changes in the quantities of imports of certain electronic goods. Use the words in the boxes.



a quarter a third doubled fell by halved rose by tripled

just over approximately just under around nearly slightly more than